
# The Personal Learning Device (PLD) Initiative



**Briefing for Parents** 

A PRESENTATION BY MINISTRY OF EDUCATION, SINGAPORE



### The National Digital Literacy Programme and the PLD Initiative

An Overview

### The National Digital Literacy Programme (NDLP)

- 1. The NDLP was launched in March 2020 to help students **strengthen their digital literacy and acquire digital skills** needed to navigate an increasingly digitalised world.
- 2. Under the NDLP, every secondary school student will **own a school-prescribed Personal Learning Device (PLD)**. Students may use funds from their Edusave Account to pay for the PLD.

### **Intended Outcomes of the PLD Initiative**

The use of the PLD for teaching and learning aims to:



Support the Development of Digital Literacy



Support Self-Directed and Collaborative Learning



Enhance Teaching and Learning THE NATIONAL DIGITAL LITERACY PROGRAMME AND PLD INITIATIVE

### **Students' Experiences**



# Learning with a PLD St Gabriel's Secondary School

### Learning @ St Gabriel's Secondary School with PLD

All Sec 1 students of St Gabriel's Secondary School will own a PLD by March/April 2025.

All Sec 2 to 4 students had received their PLD.

# Supporting Students in the Safe and Effective Use of the Devices

**Cyber Wellness Concerns Identified by Local Studies/Surveys** 



Harmful Online Content



Gaming and associated risks





Excessive social media use

# Supporting Students in the Safe and Effective Use of the Devices

The school has measures in place to enable a safer digital environment for learning with the use of PLDs, e.g.

- School rules on digital device use
- Classroom management and routines
- Cyber Wellness Education in CCE
- Partnering parents/guardians to support students in their use of technology for learning
- Device Management Application (DMA) to support a safer digital environment for learning

### **School Rules & Classroom Management and Routines**

- 1. Ensure that PLD is always with you and keep PLD in the school bag where possible.
- 2. Lock it up in the lockers when leaving the classroom for recess/lunch or CCA.
- 3. Do not leave any PLD in the locker after school or after CCA.
- Remember to bring PLD to school everyday as part of the responsibility for learning and enhancing personal productivity.

### **School Rules & Classroom Management and Routines**

- 5. Charge PLD at home everyday and bring a fully-charged PLD to school.
- 6. Use personal earpieces or for those without, set the volume to an appropriate level when audio is involved.
- 7. Always stay on relevant sites and be on task when working on any activities.
- 8. Do not use PLDs on non-school related activities such as chatting on social media platforms, playing games and watching movies during school hours.

### **Cyber Wellness Education in CCE**

#### **Educating students on Cyber Wellness**

MOE has made significant changes to the Character and Citizenship Education (CCE) curriculum. Cyber Wellness lessons will feature significantly in these lessons.

The broad topics covered in Cyber Wellness are:

- Cyber Use
- Cyber Identity
- Cyber Relationships
- Cyber Citizenship
- Cyber Ethics

### **Cyber Wellness Education in CCE**

Throughout their Secondary School education, students will learn about:

- Balanced use and self control
- Cyber bullying and Upstanding
- How to be a positive influence online
- How to handle online falsehoods
- How to manage social media (peer influence, emotions, echo chambers)
- Online relationship and Online safety (grooming, self disclosure)
- To respect intellectual property rights

### **Cyber Wellness Programmes**

In addition to these lessons, through various programmes in school, students will continue to learn to be **respectful**, **safe**, **and responsible users of technology**.



### Parents'/Guardians' Role

- We would like to partner parents/guardians so that students are well supported in their use of technology for learning.
- As parents/guardians, you can help in the following ways:
  - Model good digital habits for your child/ward e.g. parents/guardians not using devices during family meals.
  - Know your child/ward well, and have conversations with your child/ward about safe and responsible use of technology.
  - Discuss and come up with ground rules for internet/device usage that both your child/ward and you can agree with.
  - Encourage your child/ward to use productivity tools using his/her PLD, to organise information and simplify tasks for efficiency.

## Role of the DMA in Providing a Safer Digital Environment for Learning

### **DMA Installation**

- The iPad Device Management Application (DMA) solution, Jamf, will be installed on all students' devices to provide a safe learning experience for students. The DMA will be funded by MOE. The DMA will be funded by MOE.
- DMA will be installed after the collection of the device. Students will be guided on the installation.
- The installation of DMA applies to both devices purchased through the school and any student-owned devices that parents/guardians opt for the student to use in lieu of the school-prescribed PLD.
- The DMA will be uninstalled from the device when students graduate or leave the school.

### In-School DMA Settings (Default)

Schools will determine DMA settings for **in-school use**. As a default, these settings will continue to be in place after school as well:

- MOE and the school will set the level of web content filtering, including filtering objectionable content or content that may not be conducive to teaching and learning (e.g. social media, pornography, gambling, or websites containing extremist content).
- School hours will be "Always On". The device will shut down at 11.00pm by default.
- The school will determine the applications and programs to be installed to support teaching and learning.

- 1. After-School DMA Parent Options provide parents with the flexibility in managing your child's/ward's use of PLD after school hours.
- 2. The following tables outline the different levels of restrictions, controls, and monitoring for each After-School DMA Parent Option.

| Default                                                                                                                                                                                                                 | Option A                                                                                                                                                                     | Option B                                                                                                                                    |
|-------------------------------------------------------------------------------------------------------------------------------------------------------------------------------------------------------------------------|------------------------------------------------------------------------------------------------------------------------------------------------------------------------------|---------------------------------------------------------------------------------------------------------------------------------------------|
| In-school DMA settings will<br>continue after school<br>hours                                                                                                                                                           | DMA settings can be modified by<br>Parents/Guardians after school<br>hours                                                                                                   | DMA will be inactive <sup>*</sup> after school<br>hours                                                                                     |
| For parents/guardians who want their<br>child's/ward's use of the device to be<br>restricted only to teaching and<br>learning, and prefer to leave it to the<br>school to decide on DMA settings after<br>school hours. | For parents/guardians who prefer to<br>take charge of the level of restrictions<br>for their child's/ward's use of the<br>device after school hours regulated by<br>the DMA. | For parents/guardians who do not want<br>their child's/ward's use of the device<br>after school hours to be regulated by<br>the DMA at all. |

\*No data will be collected after school hours when the DMA is inactive.

- Having default school settings continue after school hours is the best option for parents/guardians who prefer not to, or do not feel ready to manage their child's/ward's device use on their own.
- Parents/guardians can request to change their choice of DMA settings, which is the existing practice.

|               | <b>Default Setting</b>                                                                | Alternative Setting: Option A        | Alternative Setting: Option B                   |
|---------------|---------------------------------------------------------------------------------------|--------------------------------------|-------------------------------------------------|
|               | (This will apply if no                                                                | (DMA settings can be modified from   | (DMA will be inactive only after                |
|               | Alternative Setting is chosen)                                                        | the Default settings in place)       | school hours)                                   |
| Protect       | <ul> <li>Web content filtering will</li></ul>                                         | Parents/Guardians will be able to    | No content filtering at all after school hours. |
| students from | include, but not limited to the                                                       | include additional web content       |                                                 |
| objectionable | following categories: <li>Violent/extremist content</li> <li>Sexual/pornographic</li> | filtering by submitting a request to |                                                 |
| content       | content <li>Gambling-related content</li>                                             | the school.                          |                                                 |

|                                                                                  | <b>Default Setting</b>                                                                         | Alternative Setting: Option A                                                                                                                                                                                                                                                                                                                                                          | Alternative Setting: Option B                                                                                                                                                                                                                                                             |
|----------------------------------------------------------------------------------|------------------------------------------------------------------------------------------------|----------------------------------------------------------------------------------------------------------------------------------------------------------------------------------------------------------------------------------------------------------------------------------------------------------------------------------------------------------------------------------------|-------------------------------------------------------------------------------------------------------------------------------------------------------------------------------------------------------------------------------------------------------------------------------------------|
|                                                                                  | (This will apply if no                                                                         | (DMA settings can be modified from                                                                                                                                                                                                                                                                                                                                                     | (DMA will be inactive only after                                                                                                                                                                                                                                                          |
|                                                                                  | Alternative Setting is chosen)                                                                 | the Default settings in place)                                                                                                                                                                                                                                                                                                                                                         | school hours)                                                                                                                                                                                                                                                                             |
| Reduce<br>distractions<br>from learning<br>through<br>control of<br>applications | Parents/Guardians and<br>students will be <u>unable</u> to<br>install additional applications. | <ol> <li>Parents/Guardians and/or<br/>students will be able to install<br/>additional applications after<br/>school hours.</li> <li>Applications installed by<br/>parents/guardians and/or<br/>students after school hours will<br/>not be accessible during school<br/>hours.</li> <li>Parents/Guardians can limit<br/>access to applications installed<br/>on the device.</li> </ol> | <ol> <li>Parents/Guardians and/or<br/>students will be able to install<br/>additional applications after<br/>school hours.</li> <li>Applications installed by<br/>parents/guardians and/or<br/>students after school hours will<br/>not be accessible during school<br/>hours.</li> </ol> |

|                                   | <b>Default Setting</b><br>(This will apply if no<br>Alternative Setting is chosen)              | Alternative Setting: Option A<br>(DMA settings can be modified from<br>the Default settings in place)                                                                                                            | Alternative Setting: Option B<br>(DMA will be inactive only after<br>school hours) |
|-----------------------------------|-------------------------------------------------------------------------------------------------|------------------------------------------------------------------------------------------------------------------------------------------------------------------------------------------------------------------|------------------------------------------------------------------------------------|
| Limit screen<br>time              | The school will define the<br>specific hours during which<br>the student can use the<br>device. | <ol> <li>Parents/Guardians can adjust<br/>their child's/ward's screen time<br/>by setting rules on the device*.</li> <li>Parents can determine the<br/>duration of use of specified<br/>applications.</li> </ol> | No control over screen time.                                                       |
| Monitor                           | Parents/Guardians will <u>not</u> be                                                            | Parents/Guardians will <u>not</u> be able to                                                                                                                                                                     | Parents/Guardians will <u>not</u> be able to                                       |
| students'                         | able to track their                                                                             | track their child's/ward's browser                                                                                                                                                                               | monitor or control their child's/ward's                                            |
| cyber activities                  | child's/ward's browser history.                                                                 | history via the parent account.                                                                                                                                                                                  | use of the device through the DMA.                                                 |
| Provision of<br>Parent<br>Account | X                                                                                               | ✓                                                                                                                                                                                                                | X                                                                                  |

### **Support for Parents/Guardians**

Parents/guardians may wish to consider the following questions to decide the After-School DMA Parent Option that best suits your child/ward.



- A. Child's/ward's current device usage habits
- How much time does my child/ward spend on their device?
- How well is my child/ward able to regulate their device usage on their own?
- Does my child/ward get easily distracted while doing online learning?



#### B. Parents'/Guardians' involvement

- How confident and familiar am I with managing my child's/ward's cyber wellness?
- Are there existing routines and open conversations on the use of the Internet at home?
- Am I aware of how to prevent different types of cyber threats that my child/ward might face?

### **Supporting Resources**

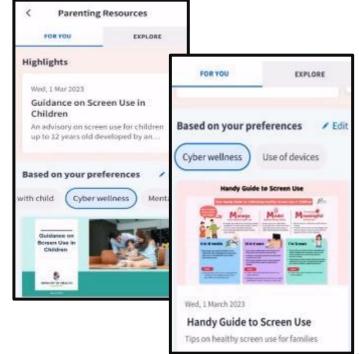
Parents/guardians play a crucial role in guiding your child/ward to use devices responsibly and safely. DMA complements your efforts in supporting your child/ward as they navigate the digital space. Here are some resources that you can refer to:

#### **Raising a Digitally Smart Child** to actively involved in and state and With the growing role of technology in Bala medal good areine ommunication, learning and recreation, how Desired of the R story updated as can you support your child in morningdistations 1. Practising appropriate device usage? interrcingyour strike 2. Managing over-reliance on devices? 3. Handling Cyber Bullying? 4. Showing Cyber Kindness7 5. Discerning real news from take news?

A. Parent Kit



**C. Resources from MOE and other agencies** (available on resources repository in Parents Gateway)




#### **PROVIDING A SAFER DIGITAL ENVIRONMENT FOR LEARNING**

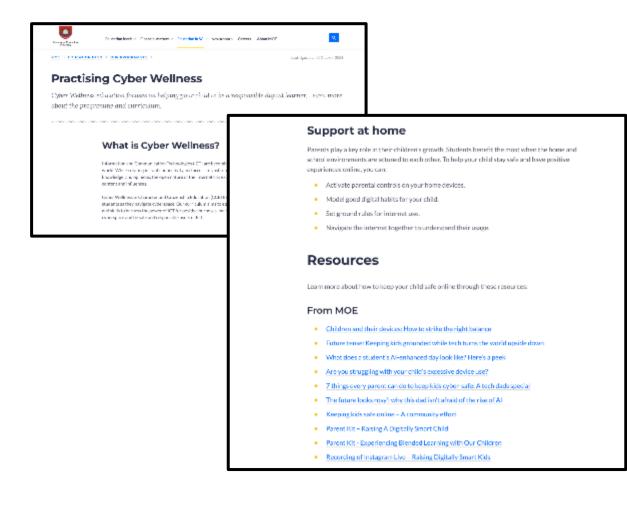
### **Supporting Resources**

#### **D. Parenting for Wellness Toolbox for Parents**

The following extracted quick tips and strategies have been shared to you via Parents Gateway. Click on the pink header to download the full suite of resources of the Toolbox.



#### E. More resources are available via MOE Cyber Wellness Webpage

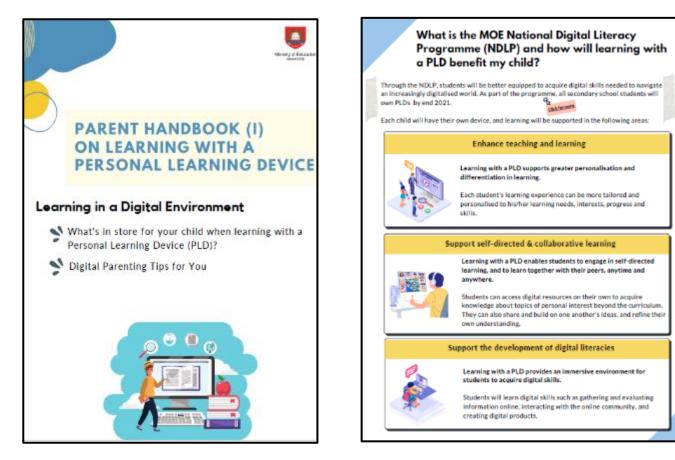


#### **PROVIDING A SAFER DIGITAL ENVIRONMENT FOR LEARNING**

### **Supporting Resources**

#### F. Parent Handbooks (I) and (II) on Learning with a Personal Learning Device

These Handbooks provide tips on supporting your child in the use of PLDs for learning and are shared via the PG notification together with the letter to purchase PLDs.



### Data Collected by the DMA

The DMA does **<u>NOT</u>** collect any of the following data:

- Login IDs and passwords entered into websites or into any applications
- Actions performed (e.g. posts, online comments, items added to a shopping cart, etc.) when visiting websites and using apps
- Documents and photos stored in the PLDs
- PLD location
- Webcam videos and microphone recordings

### **Data Security**

 All user data collected through the DMA will be stored in secure servers managed by appointed DMA Vendors with stringent access controls and audit trials implemented. The DMA solutions used are cloud-based Software-as-a-Service (SaaS) solutions and are trusted solutions that have been operating for many years. They have also been subject to regular security review and assessment by independent reviewers.

### **Data Security**

- DMA solutions have sufficient security robustness to ensure data collected are properly stored and protected. MOE will also subject the DMA Vendors to regular audit on the security of the system based on tender requirements.
- To prevent unauthorised access, DMA Administrators and DMA Vendors will be required to access their accounts using 2-factor authentication or the equivalent to ensure proper accountability for information access and other activities performed. There will be regular account reviews and audits for DMA Administrators' and DMA Vendors' accounts.

### **Device and Funding Information**

### St. Gabriel's Secondary School's PLD



The school will be using the **Apple iPad 10.9' 10<sup>th</sup> Gen (Enhanced)** for teaching and learning.

Total cost of the bundle (add-ons: Apple Pencil (USB-C) & Logitech Ruggedized Combo 4) includes 3-year warranty and 3-year insurance with GST: **\$853.40** 

#### Specifications:

A14 6-core CPU, 4-core graphics 64GB Storage 10.9" Display (diagonal), 2360x1640 Built in 28.6 watt-hour rechargeable lithium-polymer battery 802.11ax (2.4+5GHz), HT80 MIMO Touch ID, Three-axis gyrom, Accelerometer, Barometer, Ambient Light Sensor 3 Years Warranty + Battery (Walk-In) + Insurance

### St. Gabriel's Secondary School's PLD



The school chose the device because of:

- Portability & Lightweight
- Durability
- T & L Affordances:
  - Can last up to 10 hours on a full charge
  - Use of Apple Pencil for seamless inking and touch screen
  - Enhanced classroom management
  - Robust security
  - Built in camera & video recording

### **PLD Bundle**

#### **Device Bundle includes**

- Apple iPad 10.9" 10th Gen
- Apple Pencil (USB-C)
- Logitech Ruggedized Combo 4

Your child's/ward's PLD will come with the **Enhanced Device Bundle** which includes:

- **3-year** warranty and
- **3-year** insurance (which includes 2 repairs or 1 replacement claim)

Please note that the price of the PLD Bundle may appear to be higher than similar models on the retail market as the price of those devices usually does not include extended warranty and insurance coverage.

### **Insurance Coverage**

The package includes a 3-year warranty, and 3-year insurance which includes:

| Insurance Coverage                                          | Claimable                        |
|-------------------------------------------------------------|----------------------------------|
| • Fire                                                      | 2 repairs or 1 replacement claim |
| Lightning                                                   | (3-year insurance)               |
| Power Surges                                                |                                  |
| <ul> <li>Accidental e.g water spillage, drop etc</li> </ul> |                                  |
| Theft due to forcible entry                                 |                                  |
| Robbery                                                     |                                  |
|                                                             |                                  |
| * Accidental loss will not be covered by insurance.         |                                  |

### **Technical Support for Students' Devices**

Technical support will be provided to students through:

- Students can bring their device to the ICT Department in Computer Lab 2 during breaks and after school:
  - Troubleshooting of device issues
  - Solve connectivity issues
  - Collection of devices to be sent for repairs
- Servlink Technologies Lenovo Authorised Service Centre
  - Repair of devices (hardware issues)
  - Address: 2 Kallang Avenue #09-01, CTHub 1, Singapore 339407

- The cost of the device bundle can be paid using your child's/ward's Edusave account, after setting aside provision for payment of miscellaneous fees.
- To ensure the affordability of devices, MOE has provided additional Edusave topups of \$200 in 2020 to 2022, and \$300 in 2023, to all eligible Singaporean students in primary and secondary schools.
- This is on top of the annual \$290 credited into the Edusave account for Secondary School students and \$230 for Primary School students.

• For SC students who are on MOE Financial Assistance Scheme or whose family's monthly income meets the following criteria:

Gross Household Income (GHI) ≤ \$3,000, or

Per Capita Income (PCI)  $\leq$  \$750

MOE will subsidise 50% of device bundle cost or \$350, whichever is lower.

 The remaining amount will be payable from the students' Edusave account. If there is insufficient balance in the students' Edusave account for the remaining amount, MOE will provide additional subsidy so that the cash out-of-pocket (OOP) is \$0.

• For SC students whose family's monthly income is:

 $3,000 < Gross Household Income (GHI) \le 4,400, or$ 

 $750 < Per Capita Income (PCI) \leq 1,100$ 

MOE will subsidise 30% of device bundle cost or \$200, whichever is lower.

 The remaining amount will be payable from the students' Edusave account. If there is insufficient balance in the students' Edusave account for the remaining amount, MOE will provide additional subsidy so that the cash out-of-pocket (OOP) is not more than \$50.

 SC students whose family's monthly Gross Household Income (GHI) > \$4,400 or monthly Per Capita Income (PCI) > \$1,100, no subsidy will be provided. Parents/Guardians can use their child's/ward's Edusave or cash to defray the device bundle cost.

- Permanent residents (PR) and international students (IS) who need support could apply for subsidies, particularly those whose Gross Household Income (GHI) is below \$4,400 or Per Capita Income (PCI)<sup>#</sup> is below \$1,100.
- For more details, please approach the school.

#PCI is Gross Household Income divided by the number of household members.



### Parental Consent for Procurement

 Parents can access the Parental Consent for the Purchase of Personal Learning Device (PLD) via a Parents Gateway (PG) notification\* that will be sent to you by 3 Jan 2025.

Parents who want to use Edusave funds for the PLD (for Singapore Citizens students only), please submit the online Standing Order Form via this link: <a href="https://go.gov.sg/edusaveformsgso">https://go.gov.sg/edusaveformsgso</a> by 10 Jan 2025.\*

### For Singapore Citizens (SC) Students

| Time Frame     | Activity                                                                                                                                                                                                                                                                                                                                                                                                                                                                                                                                                   |
|----------------|------------------------------------------------------------------------------------------------------------------------------------------------------------------------------------------------------------------------------------------------------------------------------------------------------------------------------------------------------------------------------------------------------------------------------------------------------------------------------------------------------------------------------------------------------------|
| By 10 Jan 2025 | <ol> <li>Submit:         <ul> <li>a. consent to PLD purchase via in the PG notification which includes the following:                 <ul> <li>Intent to Purchase Personal Learning Device (PLD);</li> <li>Authorisation Form for the Collection of PLD</li> <li>b. the Standing Order (SO) for the use of Edusave Account via <u>https://go.gov.sg/edusaveformsgso</u> (for Singapore Citizen students only).</li> </ul> </li> </ul> </li> <li>Parents without access to PG can submit their consent via hardcopy form given by Form Teachers.</li> </ol> |
| February 2025  | Collection of devices by students                                                                                                                                                                                                                                                                                                                                                                                                                                                                                                                          |

WHAT'S NEXT?

# For Permanent Residents / International Students

| Time Frame                 | Activity                                                                                                                                                                                                                                                                                                                        |
|----------------------------|---------------------------------------------------------------------------------------------------------------------------------------------------------------------------------------------------------------------------------------------------------------------------------------------------------------------------------|
| By 10 Jan 2025             | <ol> <li>Submit consent to PLD purchase which includes the following:         <ul> <li>Intent to Purchase Personal Learning Device (PLD);</li> <li>Authorisation Form for the Collection of PLD</li> </ul> </li> <li>Parents without access to PG can submit their consent via hardcopy form given by Form Teachers.</li> </ol> |
| By February/ March<br>2025 | Collection of devices by students                                                                                                                                                                                                                                                                                               |
| Payment                    | You would receive a payment notification after submission of order.                                                                                                                                                                                                                                                             |

### **Collection of Devices**

Your child/ward will be collecting his/her device in school from February 2025.

If you would like to personally/have another adult to verify the condition of the device during collection with your child/ward:

- You may arrange to collect the device at the vendor's service/collection centre\* or appoint an adult proxy to do so.
- Your child/ward would need to bring the device to school and arrange for the school's IT department to install the DMA.

Please approach the school for further advice or clarification if you would like to make this arrangement.

\*Parents/Guardians (or adult proxy) will <u>**not**</u> be able to collect the PLD from the school.

WHAT'S NEXT?

### **Important Contacts / Helplines**

| To access / find out more about | Contact / Helpline                   |
|---------------------------------|--------------------------------------|
| Edusave balance                 | 6260 0777                            |
| Financial assistance            | 6288 9470 or <u>stgss@moe.edu.sg</u> |

## Thank you



#### Ministry of Education SINGAPORE

### References

Information on <u>Slide 9</u> are obtained from:

- SHE and Global Shapers Singapore Hub Survey, 2023- <u>https://www.digitalforlife.gov.sg/-</u> /media/Digital-For-Life/Resources/Documents/2023/12/20230410-SHE-Infographics-on-Online-Myths.pdf
- Microsoft Online Safety Survey, 2024 <u>https://news.microsoft.com/wp-</u> content/uploads/prod/sites/40/2024/02/Microsoft-Global-Online-Safety-Survey-2024.pdf
- Ministry of Digital Development and Information survey, 2024 <u>https://www.mddi.gov.sg/media-centre/press-releases/survey-on-childs-online-gaming-activities/</u>
- Institute of Mental Health, 2024 <u>https://www.imh.com.sg/Newsroom/News-</u> <u>Releases/Documents/NYMHS\_Press%20Release\_FINAL19Sep2024.pdf</u>